
## STREAMLINE





**ELECTRICITY USAGE** (100% RENEWABLE)

Intensity (kWh)  $(kWh/m^2)$ 

42,308 25.5



39% worse than 20/21



**GENERATED ON SITE** 

Intensity (kWh) (kWh/m²)

29,773 18.0

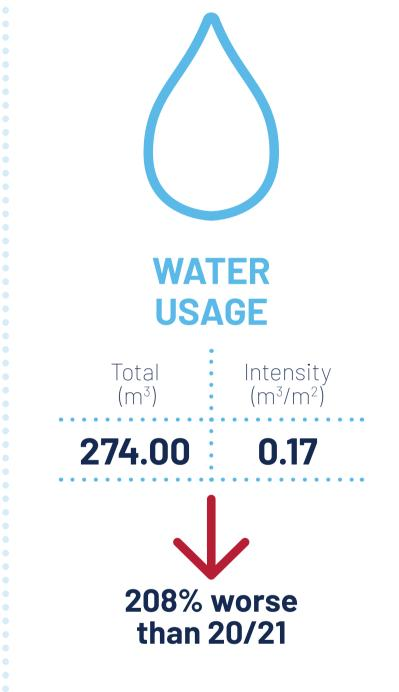


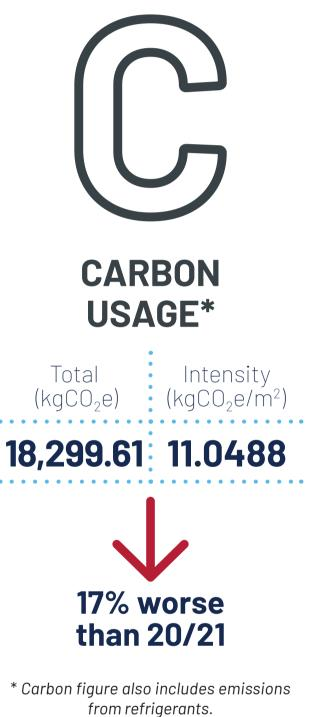
14.8% worse than 20/21



**19% worse** 

than 20/21





**Electricity generated is enough** to travel from Bristol to Paris by train, thirty-five times.





These figures are based on the audited data for the whole building for the year shown. A tenant can calculate the potential impact of an office by multiplying these figures by the floor area of the office (m²). Treated Floor Area (for calculation) 1,656m<sup>2</sup>.

144830 Ethical Environmental Reporting Poster – Streamline.indd