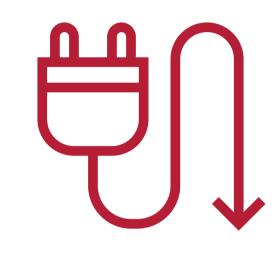
## 2021/2022 2021/2022





ELECTRICITY
USAGE
(100% RENEWABLE)

Total (kWh)

Intensity (kWh/m²)

106,575 85.1





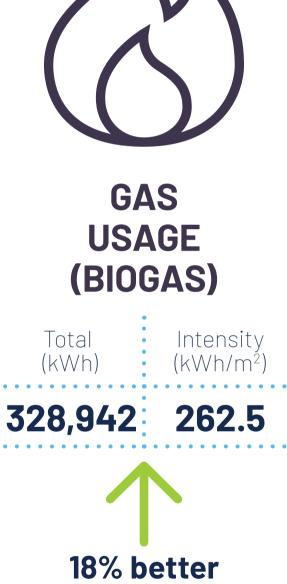
ELECTRICITY GENERATED ON SITE

Total (kWh)


Intensity (kWh/m²)

N/A

N/A



than 20/21



WATER USAGE :

Total (m³)

Intensity (m³/m²)

1,150.68

0.92

70% worse than 20/21



CARBON USAGE\*

Total (kgCO<sub>2</sub>e) Intensity (kgCO<sub>2</sub>e/m²)

72.37

0.0578



\* Carbon figure also includes emissions from refrigerants.



These figures are based on the audited data for the whole building for the year shown. A tenant can calculate the potential impact of an office by multiplying these figures by the floor area of the office (m²). Treated Floor Area (for calculation) 1,253m².

144830 Ethical Environmental Reporting Poster – St Pauls Learning Centre.indd 1